

Mackenzie ChinaAMC Multi-Asset Fund Series F

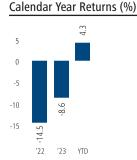
Balanced

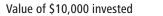
Compound Annualized Returns [‡] 03/31			1/2024
			1.1%
		•••••	
			4.3%
2 Years			-2.8%
Since inception (Oct. 2	2021)		-8.7%
Regional Allocation 02/29			9/2024
CASH & EQUIVALEN Cash & Equivalents EQUITIES China Luxembourg FIXED INCOME China			10.9% 60.1% 0.7% 28.3%
Sector Allocation		02/2	9/2024
Fixed Income	28.2%		5.3%
Consumer Staples	14.2%		4.8%
Consumer	13.4%	Energy	3.4%
Discretionary	10.00/	Materials	2.5%
Cash & Equivalents Communication Serv.	10.9% 7.9%		2.0%
Financials	7.9% 5.6%	Information Technolog	y 1.0%0

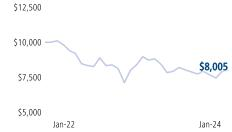
Portfolio Managers

China Asset Management Co.

Richard Pan, Qingze Lin, Frank Zheng







Major Holdings**	02/29/2024	
Major Holdings Represent 32.4% of the fu	ınd	
EQUITY		
Kweichow Moutai Co Ltd	6.3%	
Tencent Holdings Ltd	5.9%	
Alibaba Group Holding Ltd	3.7%	
PDD Holdings Inc	3.3%	
PetroChina Co Ltd	3.0%	
FIXED INCOME		
Agricultural Development Bank of China 3.92% 06-18-2051	2.3%	
Bank of Communications Co. Ltd. 2.80% 03-29-2026	2.2%	
China Development Bank 3.49% 11-08-2041	2.1%	
Government of China 3.81% 09-14-2050	1.9%	
Bank of China Ltd. 0% 07-31-2024	1.8%	

TOTAL NUMBER OF EQUITY HOLDINGS: 57 TOTAL NUMBER OF FIXED INCOME HOLDINGS: 32

Fund Risk Measures

Fund Risk Measure is not available for funds with a history of less than three years.

Source: Mackenzie Investments

03/31/2024 Key Fund Data

03/31/2024

Total Fund Assets:		\$1.8 million
NAVPS (03/2	8/2024):	C\$7.76
MER (as of Sep. 2023):		F: 1.03% A: 2.37%
Managemer	nt Fee:	F: 0.75% A: 1.85%
12.25% Bloor Treasury & Polic Benchmark 12.25% Bloor Treasury +		ina All Shares Net TR + omberg Barclays China icy Bank TR Hed CAD + omberg Barclays China + Policy Bank + 10.5% Barclays Asia Ex-Japan USD Credit China HY

Last Paid Distribution:			
SERIES	FREQUENCY	AMOUNT	DATE
F	Annually	0.1221	12/22/2023
A	Annually	0.0077	12/22/2023
FB	Annually	0.0985	12/22/2023
PW	Annually	0.0266	12/22/2023
PWFB	Annually	0.1366	12/22/2023

Fund Codes:					
SERIES (C\$)	PREFIX	FE	BE *	LL2 *	LL3 *
F	MFC	9299	—		_
А	MFC	9294	9295	9297	9296
FB	MFC	9302	—		
PW	MFC	9305	—		
PWFB	MFC	9306	—		
Additional fund se	ries available	e at			

mackenzieinvestments.com/fundcodes

Morningstar Equity Investment Style

	VALUE	BLEND	GROWTH
LARGE CAP			
MEDIUM CAP			
SMALL CAP			
Why Invoct i	n this fund?		

Why Invest in this fund?

- The fund seeks to capture opportunities in China by actively managing exposure to both onshore and offshore listed companies.
- The fund's fixed income investments in China bonds provide a counterbalance to equity market risk and offer a potential for a higher yield relative to developed countries.
- China equity and bond markets have low correlation to developed markets and therefore provide a diversification benefit.

Risk Tolerance

LOW	MEDIUM	HIGH

* Effective June 1, 2022, the redemption charge purchase option, and the low-load purchase option are no longer available for purchase, including those made through systematic purchase plans such as preauthorized contribution plans. Switching from securities of a Mackenzie Fund previously purchased under the redemption charge or low-load purchase options to securities of another Mackenzie Fund, under the same purchase option, will continue to be available until such redemption schedules expire.

The major holdings of the Fund may, but do not necessarily, represent the largest holdings of the Fund. Rather, the major holdings are selected for their overall significance in evaluating the investment portfolio. Commissions, trailing commissions, management fees, and expenses all may be associated with mutual fund investments. Please read the prospectus before investing. The indicated rates of return the historical annual compounded total returns as of March 28, 2024 including changes in unit value and reinvestment of all distributions and do not take into account sales, redemption, distribution, or optional charges or income taxes payable by any securityholder that would have reduced returns. Mutual funds are not guaranteed, their values change frequently and past performance may not be repeated. Standard deviation provides a measure of the variability of returns that have occurred relative to the average return. The higher the standard deviation, the greater is the range of returns that has been experienced. Standard deviation is commonly used as a measure of risk.

For detailed portfolio manager commentary, visit mackenzieinvestments.com/fundcodes